CEAAC | IP6A-08RFTP-01S-01S

Base Product



InstaPATCH® Cu GigaSPEED X10D® F/UTP Riser Copper Cable, single row standard density outlet to single row standard density outlet, 8 links

Product Classification

Regional Availability

Asia | Australia/New Zealand | EMEA | Latin America | North America

Portfolio CommScope®

Product Type Copper trunk cable assembly

Product Brand GigaSPEED X10D® | InstaPATCH® Cu

General Specifications

ANSI/TIA Category 6A

Cable Type F/UTP (shielded)

Conductor Type Solid

Interface, Connector A Information outlet

Interface Feature, connector A Single row | Standard density

Interface, Connector B Information outlet

Interface Feature, connector B Single row | Standard density

Link Count 8

Wiring T568B

Dimensions

Cable Assembly Length Range (m) 5 - 90

Cable Assembly Length Range (ft) 17 - 295

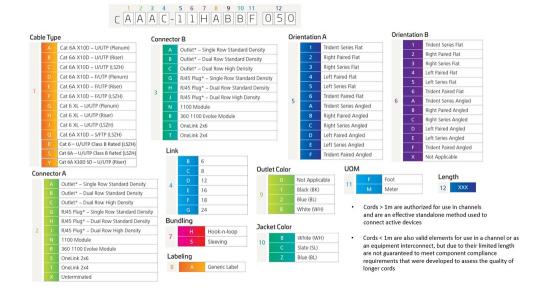
Electrical Specifications

dc Resistance, maximum0.3 ohmSafety Voltage Rating300 V

Ordering Tree



CEAAC | IP6A-08RFTP-01S-01S



Environmental Specifications

Operating Temperature $-10 \,^{\circ}\text{C} \text{ to } +60 \,^{\circ}\text{C} \text{ (+14 °F to +140 °F)}$

Environmental Space Riser

Flammability Rating UL 94 V-0

Regulatory Compliance/Certifications

Agency Classification

ISO 9001:2015 Designed, manufactured and/or distributed under this quality management system

Included Products


1291B-4/23 – GigaSPEED X10D® 1291B ETL Verified Category 6A F/UTP Cable, non-plenum, 4 pair

count

HGS620 – GigaSPEED X10D® HGS-Series Modular Jack, RJ45, Cat6A, Shielded



1291B-4/23



GigaSPEED X10D® 1291B ETL Verified Category 6A F/UTP Cable, non-plenum, 4 pair count

Product Classification

Regional Availability

Asia | Australia/New Zealand | Latin America | North America

Portfolio SYSTIMAX®

Product Type Twisted pair cable
Product Brand GigaSPEED X10D®

General Specifications

Product Number 1291B
ANSI/TIA Category 6A

Cable Component Type Horizontal

Cable TypeF/UTP (shielded)

Conductor Type, singlesSolidConductors, quantity8Drain Wire TypeSolidPairs, quantity4

Separator Type Isolator

Transmission Standards ANSI/TIA-568.2-D

Dimensions

Diameter Over Jacket, nominal7.518 mm | 0.296 inJacket Thickness0.508 mm | 0.02 in

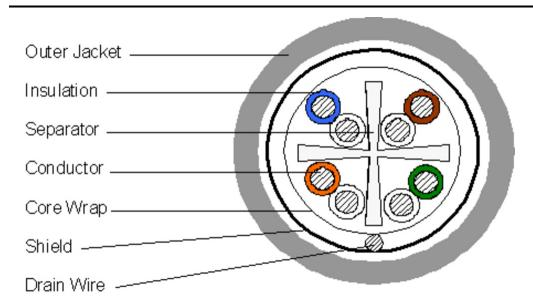
Conductor Gauge, singles 23 AWG

Drain Wire Gauge 26 AWG

Cross Section Drawing



1291B-4/23



Electrical Specifications

dc Resistance Unbalance, maximum 4 %

dc Resistance, maximum 8 ohms/100 m | 2.438 ohms/100 ft

Dielectric Strength, minimum 1500 Vac | 2500 Vdc

LP (Limited Power) Rating 0.5A

Mutual Capacitance at Frequency 5.6 nF/100 m @ 1 kHz

Nominal Velocity of Propagation (NVP) 68 %

500 MHz **Operating Frequency, maximum** 80 V

Operating Voltage, maximum

Fully complies with the recommendations set forth by IEEE 802.3bt (Type 4) for the safe delivery of power over LAN cable when installed according to ISO/IEC 14763-2,

CENELEC EN 50174-1, CENELEC EN 50174-2 or TIA TSB-184-A

Material Specifications

Remote Powering

Conductor Material Bare copper **Drain Wire Material** Tinned copper **Insulation Material** Polyolefin

Jacket Material PVC

Separator Material Polyolefin

Shield (Tape) Material Polyester/Aluminum shield



1291B-4/23

Mechanical Specifications

Pulling Tension, maximum 11.34 kg | 25 lb

Environmental Specifications

Installation temperature $0 \,^{\circ}\text{C}$ to +60 $^{\circ}\text{C}$ (+32 $^{\circ}\text{F}$ to +140 $^{\circ}\text{F}$)

Operating Temperature $-20 \,^{\circ}\text{C}$ to +60 $^{\circ}\text{C}$ (-4 $^{\circ}\text{F}$ to +140 $^{\circ}\text{F}$)

Environmental Space Non-plenum

Flame Test Method CMR

Packaging and Weights

Cable weight 52.086 kg/km | 35 lb/kft

Regulatory Compliance/Certifications

Agency Classification

ISO 9001:2015 Designed, manufactured and/or distributed under this quality management system

HGS620

Base Product



GigaSPEED X10D® HGS-Series Modular Jack, RJ45, Cat6A, Shielded

Product Classification

Regional Availability

Asia | Australia/New Zealand | EMEA | Latin

America | North America

Portfolio SYSTIMAX®

Product Type Modular jack

Product Brand GigaSPEED X10D®

Product Series HGS620

General Specifications

ANSI/TIA Category 6A

Application Adapts to M Series and Keystone

Cable Type Shielded

Conductor Type Solid | Stranded

Outlet Type High density

Termination Type IDC

Wiring T568A | T568B

Dimensions

 Height
 19.56 mm | 0.77 in

 Width
 17.02 mm | 0.67 in

 Depth
 33.53 mm | 1.32 in

 Compatible Conductor Gauge, solid
 22 AWG | 24 AWG

 Compatible Conductor Gauge, stranded
 22 AWG | 24 AWG

Electrical Specifications

 Contact Resistance Variation, maximum
 20 mOhm

 Contact Resistance, maximum
 100 mOhm

Page 6 of 7



HGS620

Current Rating at Temperature 1.5 A @ 20 °C | 1.5 A @ 68 °F

Dielectric Withstand Voltage, RMS, conductive surface 1,500 Vac @ 60 Hz

Dielectric Withstand Voltage, RMS, contact-to-contact 1,000 Vac @ 60 Hz

Insulation Resistance, minimum 500 mOhm

Remote PoweringFully supports the safe delivery of power over LAN cabling

described by IEEE 802.3bt (Type 4) and complies with the unmating under electrical load requirements prescribed by IEC

60512-99-002

Material Specifications

Contact Plating Material Precious metals

Material Type Copper alloy | High-impact, flame retardant,

thermoplastic | Tin | Zinc

Termination Contact Plating Nickel

Mechanical Specifications

Plug Insertion Life, minimum 750

Plug Insertion Life, test plug IEC 60603-7 compliant plug

Plug Retention Force, minimum 133 N | 29.9 lbf

Environmental Specifications

Operating Temperature -10 °C to +60 °C (+14 °F to +140 °F)

Storage Temperature $-40 \,^{\circ}\text{C}$ to $+70 \,^{\circ}\text{C}$ ($-40 \,^{\circ}\text{F}$ to $+158 \,^{\circ}\text{F}$)

Relative Humidity Up to 95%, non-condensing

Flammability Rating UL 94 V-0

Safety Standard UL | cUL