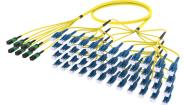
# ULGMPLUCL

#### **Base Product**



### Ultra Low Loss ULL TeraSPEED® MPO(Unpinned) to LC/UPC Uniboot Ruggedized fanout Cable, 96-Fiber, Plenum, 12 fiber PmP 2.0 mm Dca

### Product Classification

Regional Availability	Asia   Australia/New Zealand   Europe   Latin America   Middle East/Africa   North America	
Portfolio	CommScope®	
Product Type	Ruggedized fanout	
Product Brand	SYSTIMAX ULL	
Ordering Note	For additional jacket colors, please contact a CommScope Sales Representative   For lengths greater than 999 ft (304 m), orders must be in meters   Minimum length may vary based on cable configuration	

### General Specifications

Color, boot A	Black
Color, connector A	Green
Color, boot B	Blue
Color, connector B	Blue
Construction Type	Stranded
Furcation Color	Yellow
Interface, Connector A	MPO-12/APC Female
Interface, Connector B	LC/UPC
Interface Feature, connector B	Uniboot
Jacket Color	Yellow
Polarity	Method B Enhanced (ULL)
Fibers per Subunit, quantity	12
Total Fibers, quantity	96
Dimensions	

Cable Assembly Length Range (m)

2 - 999

Page 1 of 10



# ULGMPLUCL

Cable Assembly Length Range (ft)

7 – 999

### Ordering Tree

	BASE	CODE		Ļ	÷
J	acket Color		Breakout Length / Option	L	ength
	Yellow	4	23 inch breakout, MTG clips included		
		5	23 inch breakout, MTG clips included, with pulling grip		
		E	24 inch breakout, no gland		
		F	24 inch breakout, with gland		
		А	33 inch breakout, no gland		JOM
		в	33 inch breakout, with gland	F	Feet
		С	33 inch breakout, with pulling grip	Μ	Meter
		2	33/60 inch breakout, with gland		
		3	33/60 inch breakout, with pulling grip		
		S	36 inch breakout, no gland		
		т	36 inch breakout, with pulling grip		
		U	36 inch breakout, with gland		
		н	48 inch breakout, no gland		
		J	48 inch breakout, with gland		
		к	48 inch breakout, with pulling grip		
		V	60 inch breakout, no gland		
		W	60 inch breakout, with pulling grip		
		L	72 inch breakout, no gland		
		М	72 inch breakout, with gland		
		N	72 inch breakout, with pulling grip		

### **Optical Specifications**

Fiber Mode

Fiber Type

Singlemode G.657.A2, TeraSPEED®

### **Environmental Specifications**

Operating Temperature-10 °C to +60 °C (+14 °F to +140 °F)EN50575 CPR Cable EuroClass Fire PerformanceDcaEnvironmental SpaceIndoor | Plenum

Page 2 of 10



# ULGMPLUCL

### Regulatory Compliance/Certifications

Agency	Classification
ANATEL	Compliant
CHINA-ROHS	Below maximum concentration value
ISO 9001:2015	Designed, manufactured and/or distributed under this quality management system
REACH-SVHC	Compliant as per SVHC revision on www.commscope.com/ProductCompliance
ROHS	Compliant
UK-ROHS	Compliant



760242059 P-096-MP-8G-F12YL/20T	-	Fiber Indoor Cable, Plenum MPO Trunk, 96 fiber multi-unit with 12 fiber subunits, Singlemode G. 657.A2/B2, Gel-free, Feet jacket marking, Yellow jacket color
860658160	-	LC/UPC Uniboot Connector, Singlemode, Blue
860659016	-	MP012, ULL, FEMALE, SM, GREEN, 2MM



# 760242059 | P-096-MP-8G-F12YL/20T



Fiber Indoor Cable, Plenum MPO Trunk, 96 fiber multi-unit with 12 fiber subunits, Singlemode G.657.A2/B2, Gel-free, Feet jacket marking, Yellow jacket color

### Product Classification


Regional Availability	Asia   Australia/New Zealand   Latin America   Middle East /Africa   North America
Portfolio	CommScope®
Product Type	Fiber indoor cable
Product Series	P-MP
General Specifications	
Cable Type	MPO trunk cable
Construction Type	Non-armored
Subunit Type	Gel-free
Jacket Color	Yellow
Jacket Marking	Feet
Subunit, quantity	8
Fibers per Subunit, quantity	12
Total Fiber Count	96
Dimensions	
Buffer Tube/Subunit Diameter	2 mm   0.079 in
Diameter Over Jacket	10.9 mm   0.429 in

### Representative Image

Page 4 of 10



# 760242059 | P-096-MP-8G-F12YL/20T



### Mechanical Specifications

Minimum Bend Radius, loaded	165 mm   6.496 in
Minimum Bend Radius, unloaded	110 mm   4.331 in
Tensile Load, long term, maximum	200 N   44.962 lbf
Tensile Load, short term, maximum	667 N   149.948 lbf
Compression	10 N/mm   57.101 lb/in
Compression Test Method	FOTP-41   IEC 60794-1 E3
Flex	300 cycles
Flex Test Method	FOTP-104   IEC 60794-1 E6
Impact	0.74 N-m   6.55 in lb
Impact Test Method	FOTP-25   IEC 60794-1 E4
Strain	See long and short term tensile loads
Strain Test Method	FOTP-33   IEC 60794-1 E1
Twist	10 cycles
Twist Test Method	FOTP-85   IEC 60794-1 E7
Vertical Rise, maximum	156 m   511.811 ft
Optical Spacifications	

#### **Optical Specifications**

Fiber Type

G.657.A2/B2 | G.657.A2/B2

### **Environmental Specifications**

#### Installation temperature

0 °C to +70 °C (+32 °F to +158 °F)

Page 5 of 10



# 760242059 | P-096-MP-8G-F12YL/20T

Operating Temperature	0 °C to +70 °C (+32 °F to +158 °F)
Storage Temperature	-40 °C to +70 °C (-40 °F to +158 °F)
Cable Qualification Standards	ANSI/ICEA S-83-596   Telcordia GR-409
Environmental Space	Plenum
Flame Test Listing	NEC OFNP (ETL) and c(ETL)
Flame Test Method	NFPA 130   NFPA 262

### **Environmental Test Specifications**

Heat Age	0 °C to +85 °C (+32 °F to +185 °F)
Heat Age Test Method	IEC 60794-1 F9
Low High Bend	0 °C to +70 °C (+32 °F to +158 °F)
Low High Bend Test Method	FOTP-37   IEC 60794-1 E11
Temperature Cycle	0 °C to +70 °C (+32 °F to +158 °F)
Temperature Cycle Test Method	FOTP-3   IEC 60794-1 F1

### Packaging and Weights

Cable weight

131 kg/km | 88.028 lb/kft

### Regulatory Compliance/Certifications


Agency	Classification
ISO 9001:2015	Designed, manufactured and/or distributed under this quality management system

### \* Footnotes

**Operating Temperature** Specification applicable to non-terminated bulk fiber cable

Page 6 of 10





Product Classification

### LC/UPC Uniboot Connector, Singlemode, Blue

Regional Availability	Asia   Australia/New Zealand   EMEA   Latin America   North America
Portfolio	CommScope®
Product Type	Fiber connector
General Specifications	
Color, boot	Blue
Color, housing	Blue
Interface	LC/UPC
Dimensions	
Length	64 mm   2.52 in
Compatible Cable Diameter	1.6 mm   0.063 in   2 mm   0.079 in
Material Specifications	
Ferrule Material	Zirconia
Mechanical Specifications	
Cable Retention Strength, maximum	11.24 lb @ 0 °
Optical Specifications	
Fiber Mode	Singlemode
Insertion Loss Change, mating	0.2 dB
Optical Components Standard	ANSI/TIA-568. 3-D   IEC 61753-1
Insertion Loss Change, temperature	0.2 dB
Insertion Loss, ULL, maximum	0.25 dB
Return Loss, minimum	55 dB

### Regulatory Compliance/Certifications

Page 7 of 10



Agency

ROHS

CHINA-ROHS

#### Classification

Above maximum concentration value Compliant/Exempted Compliant/Exempted



### \* Footnotes

Insertion Loss Change, mating TIA-568: Maximum insertion loss change after 500 matings

Insertion Loss Change, temperature Maximum insertion loss change from -10 °C to +60 °C (+14 °F to +140 °F)

Page 8 of 10





Product Classification

### MP012, ULL, FEMALE, SM, GREEN, 2MM

Regional Availability	Asia   Australia/New Zealand   EMEA   Latin America   North America
Portfolio	CommScope®
Product Type	Fiber connector
Product Brand	TeraSPEED®
General Specifications	
Color	Green
Color, boot	Black
Ferrule Geometry	Angled
Interface	MPO/APC Female
Interface Feature	Unpinned
Total Fiber Count	12
Dimensions	
Length	60.1 mm   2.366 in
Compatible Cable Diameter	2 mm   0.079 in
Material Specifications	
Ferrule Material	Polymer
Mechanical Specifications	
Cable Retention Strength, maximum	11.24 lb @ 0 °
Optical Specifications	
Fiber Mode	Singlemode
Fiber Type	G.652.D and G.657.A1, TeraSPEED®   OS2
Insertion Loss Change, mating	0.35 dB
Optical Components Standard	ANSI/TIA-568-C.3

Page 9 of 10



Insertion Loss, maximum	0.35 dB
Return Loss, minimum	65 dB

### Packaging and Weights

Packaging quantity

### \* Footnotes

Insertion Loss Change, mating TIA-568: Maximum insertion loss change after 500 matings

1

Page 10 of 10

