

1.8m | 6ft Sentinel® Ultra High Performance, Super High XPD Antenna, dual-polarized, 5.925 – 7.125 GHz, grey, PDR70 flange

OBSOLETE

This product was discontinued on: May 1, 2022

Replaced By:

USX6-6W-4WH 1.8m | 6ft Sentinel® Ultra High Performance, Super High XPD Antenna, dual-polarized, 5.925 – 7.125

GHz, white, PDR70 flange

Product Classification

Product Type Microwave antenna

Product Brand Sentinel®

General Specifications

Antenna Type USX - Sentinel® Ultra High Performance, Super

High XPD Antenna, dual-polarized

Polarization Dual

Antenna Input PDR70

Antenna Color Gray

Reflector Construction One-piece reflector

Radome Color Gray

Radome Material Fabric

Side Struts, Included 1

Side Struts, Optional

Dimensions

Diameter, nominal 1.8 m | 6 ft

Electrical Specifications

Operating Frequency Band 5.925 – 7.125 GHz

Gain, Low Band 38.3 dBi

COMMSCOPE®

38 8 dBi Gain, Mid Band 39.3 dBi Gain, Top Band **Boresite Cross Polarization Discrimination (XPD)** 40 dB Front-to-Back Ratio 76 dB 1.8° Beamwidth, Horizontal Beamwidth, Vertical 1.8° **Return Loss** 26 dB **VSWR** 1.1 Radiation Pattern Envelope Reference (RPE) 7373

Electrical Compliance ACMA FX03_6b, 6p7b | Brazil Anatel Class

2 | ETSI 302 217 Class 4 | IC 3059A | IC

3064A | US FCC Part 101A

Cross Polarization Discrimination (XPD) Electrical ComplianceETSI EN 302217 XPD Category 3

Electrical Specifications, Band 2

Operating Frequency Band 5.725 – 5.850 GHz

Gain, Mid Band37.9 dBiBeamwidth, Horizontal2 °Beamwidth, Vertical2 °

Mechanical Specifications

Compatible Mounting Pipe Diameter 115 mm – 120 mm | 4.5 in – 4.7 in

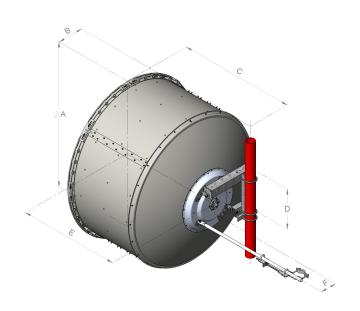
Fine Azimuth Adjustment Range $\pm 15^{\circ}$ Fine Elevation Adjustment Range $\pm 5^{\circ}$

 Wind Speed, operational
 180 km/h | 111.847 mph

 Wind Speed, survival
 200 km/h | 124.274 mph



Antenna Dimensions and Mounting Information



Dimensions in inches (mm)						
Antenna size, ft (m)	Α	В	С	D	E	F
6 (1.8)	74.8 (1899)	13.4 (340)	59.8 (1520)	20.9 (530)	51.8 (1315)	8.4 (214)

Wind Forces at Wind Velocity Survival Rating

Axial Force (FA)

Angle α for MT Max

Side Force (FS)

Twisting Moment (MT)

Force on Inboard Strut Side

Zcg without Ice

Zcg with 1/2 in (12 mm) Radial Ice

Weight with 1/2 in (12 mm) Radial Ice

6960 N | 1,564.671 lbf

-130°

2049 N | 460.634 lbf

4948 N-m | 43,793.488 in lb

6187 N | 1,390.893 lbf

498 mm | 19.606 in

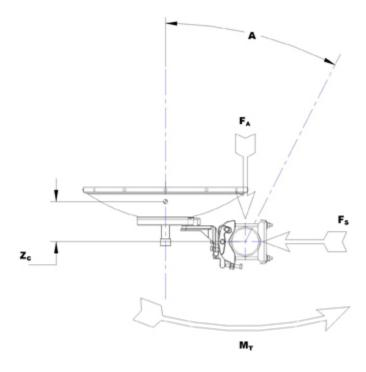
689 mm | 27.126 in

291 kg | 641.544 lb

Page 3 of 7



Wind Forces at Wind Velocity Survival Rating Image



Packaging and Weights

Height, packed 2110 mm | 83.071 in Width, packed 600 mm | 23.622 in Length, packed 2000 mm | 78.74 in **Packaging Type** Standard pack Volume 2.5 m³ | 88.287 ft³ Weight, gross 150 kg | 330.693 lb Weight, net 90 kg | 198.416 lb

Regulatory Compliance/Certifications

Classification Agency

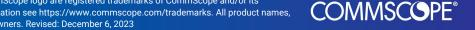
CHINA-ROHS Below maximum concentration value

ISO 9001:2015 Designed, manufactured and/or distributed under this quality management system

ROHS Compliant **UK-ROHS** Compliant







* Footnotes

Operating Frequency Band

Bands correspond with CCIR recommendations or common

allocations used throughout the world. Other ranges can be

accommodated on special order.

Gain, Mid Band For a given frequency band, gain is primarily a function of

antenna size. The gain of Andrew antennas is determined by either gain by comparison or by computer integration of the

measured antenna patterns.

Boresite Cross Polarization Discrimination (XPD)

The difference between the peak of the co-polarized main

beam and the maximum cross-polarized signal over an angle twice the 3 dB beamwidth of the co-polarized main beam.

Front-to-Back RatioDenotes highest radiation relative to the main beam, at 180°

±40°, across the band. Production antennas do not exceed rated values by more than 2 dB unless stated otherwise.

Return LossThe figure that indicates the proportion of radio waves

incident upon the antenna that are rejected as a ratio of

those that are accepted.

VSWR Maximum; is the guaranteed Peak Voltage-Standing-Wave-

Ratio within the operating band.

Radiation Pattern Envelope Reference (RPE)

Radiation patterns define an antenna's ability to discriminate

against unwanted signals. Under still dry conditions, production antennas will not have any peak exceeding the current RPE by more than 3dB, maintaining an angular

accuracy of +/-1° throughout

Cross Polarization Discrimination (XPD) Electrical Compliance The difference between the peak of the co-polarized main

beam and the maximum cross-polarized signal over an angle twice the 3 dB beamwidth of the co-polarized main beam.

Wind Speed, operationalFor VHLP(X), SHP(X), HX and USX antennas, the wind speed where the maximum antenna deflection is 0.3 x the 3 dB

where the maximum antenna deflection is $0.3\,\mathrm{x}$ the $3\,\mathrm{dB}$ beam width of the antenna. For other antennas, it is defined

as a deflection is equal to or less than 0.1 degrees.

Wind Speed, survival

The maximum wind speed the antenna, including mounts

and radomes, where applicable, will withstand without permanent deformation. Realignment may be required. This wind speed is applicable to antenna with the specified

amount of radial ice.

Axial Force (FA)Maximum forces exerted on a supporting structure as a

result of wind from the most critical direction for this parameter. The individual maximums specified may not

Page 6 of 7

Side Force (FS)

Twisting Moment (MT)

Packaging Type

occur simultaneously. All forces are referenced to the mounting pipe.

Maximum side force exerted on the mounting pipe as a result of wind from the most critical direction for this parameter. The individual maximums specified may not occur simultaneously. All forces are referenced to the mounting pipe.

Maximum forces exerted on a supporting structure as a result of wind from the most critical direction for this parameter. The individual maximums specified may not occur simultaneously. All forces are referenced to the mounting pipe.

Andrew standard packing is suitable for export. Antennas are shipped as standard in totally recyclable cardboard or wirebound crates (dependent on product). For your convenience, Andrew offers heavy duty export packing options.