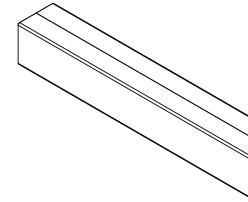
	8	7	6			5	,	4	1
ITEM	PART NO.	DES	SCRIPTION	(	QTY.	WEIGHT	NOTE NO.		
1	BX91	BOX, KRA	AFT, 36" X 4" X 4"		1	0.43 LBS			
2	MT50436	1-5/8" SQ. SUP	PORT RAIL 36" LONG		2	5.62 LBS			
3	MTC333907	WALL M	OUNT BRACKET		2	1.82 LBS			
4	RRWM3HB	HARDWARE	BAG FOR RR-MW3		1	7.17 LBS			
5	DOCUMENT RECORD	INSERT DRAWIN	IG RR-MW3 INTO BOX		1	-	2		

	3	2		1
		REVISIONS	,	
REV.	ECN	DESCRIPTIO	N BY	DATE
А		INITIAL RELEA	SE MSM	03/08/16
В	8000012889	ADD PACKING	SHEET MSM	03/09/16

D

С

В



8

D

С

В

А

NOTES: 1. ALL METRIC DIMENSIONS ARE IN BRACKETS. 2. PLACE DRAWING INTO BOX.

6

7

5

These drawings and specifications are the proprietary property of CommScope Inc. and may be used only for the specific purpose authorized in writing by CommScope Inc.	drawn by: RJC	sheet: 1 of 2	PART NUMBER: RR-WM3
ALL DIMENSIONS ARE IN INCHES U.O.S.	CHECKED BY: TP	<sup>scale:</sup> NTS	RRU Seismic Wall Mount
TOLERANCES UNLESS OTHERWISE SPECIFIED: $X = \pm .12$ ANGLES $\pm 2^{\circ}$ $XX = \pm .06$ FRACTIONS $\pm 1/32$	DATE: 12/19/14	MATERIAL: A36	ASSEMBLY DRAWING
$XXX = \pm .03$ REMOVE BURRS AND BREAK EDGES .005	REVISION:	FINISH: GALV A123	COMMSCOPF
DO NOT SCALE THIS PRINT		veight 22.49 LBS	Hickory, NC 28602 U.S.A.
4	3		2 1

$\searrow$		
	$\overline{}$	
		>
$\overline{\ }$		
	$\overline{}$	$\checkmark$

	8	1	0		5
ITEM	PART NO.	DESCRIPTION		WEIGHT	NOTE NO.
1	MTC333907	WALL MOUNT BRACKET	4	1.82 LBS	
2	MT50436	1-5/8" SQ. SUPPORT RAIL 36" LON	IG 2	5.62 LBS	
3	MT-280	5/8" ANCHOR BOLT	8	0.64 LBS	
4	GB-04145	1/2" X 1-1/2" GALV BOLT KIT	8	0.13 LBS	
5	GWF-04	1/2" GALV FLAT WASHER	8	0.03 LBS	
		•			

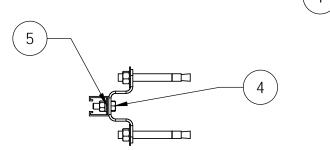
D

С

В

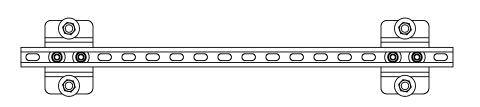
А

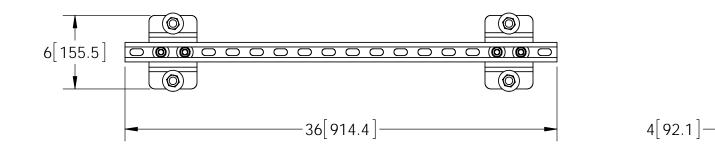
8



-

5





6

7

