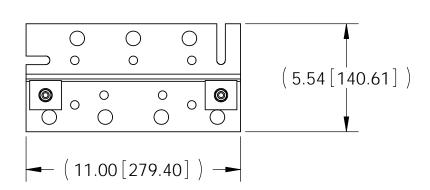
	8	7 6		5 🚽
ITEM	Part No.	DESCRIPTION	QTY.	WEIGHT
1	ZB-H4	HORIZONTAL Z-BRACKET, 4 RUNS OF COAX	2	2.40 LBS
2	MT-373-24	3/8" X 24" SS THREADED ROD	2	0.75 LBS
3	WBTKH	HARDWARE KIT (ITEMS 4-7)	1	
4	MT-387	SQUARE WASHER, 1-1/2" X 1-5/8" W/ 7/16" HOLE	4	0.12 LBS
5	SWF-03	3/8" SS FLAT WASHER	8	0.01 LBS
6	SWL-03	3/8" SS LOCK WASHER	6	0.01 LBS
7	SN-03	3/8" SS HEX NUT	12	0.02 LBS
	1 2 3 4	1 ZB-H4   2 MT-373-24   3 WBTKH   4 MT-387   5 SWF-03   6 SWL-03	1   ZB-H4   HORIZONTAL Z-BRACKET, 4 RUNS OF COAX     2   MT-373-24   3/8" X 24" SS THREADED ROD     3   WBTKH   HARDWARE KIT (ITEMS 4-7)     4   MT-387   SQUARE WASHER, 1-1/2" X 1-5/8" W/ 7/16" HOLE     5   SWF-03   3/8" SS FLAT WASHER     6   SWL-03   3/8" SS LOCK WASHER	1   ZB-H4   HORIZONTAL Z-BRACKET, 4 RUNS OF COAX   2     2   MT-373-24   3/8" X 24" SS THREADED ROD   2     3   WBTKH   HARDWARE KIT (ITEMS 4-7)   1     4   MT-387   SQUARE WASHER, 1-1/2" X 1-5/8" W/ 7/16" HOLE   4     5   SWF-03   3/8" SS FLAT WASHER   8     6   SWL-03   3/8" SS LOCK WASHER   6

	3		1	2	I	1	
REVISIONS							
	REV.	ZONE		DESCRIPTION		BY	DATE
	А			INITIAL RELEASE		MLO	11/04/99
	В			-		-	-
	С			<b>REVISED &amp; REDRAWN</b>		DMW	05/04/01
	D			UPDATE ALL-THREAD PART NUMBER	R	JTS	06/05/01
	E			UPDATE Z-BRACKET & ADD FLAT WASH	IERS	ACG	03/02/06
	F			ZB-H4 was ZBH4.01		MSM	08/05/10

D

С

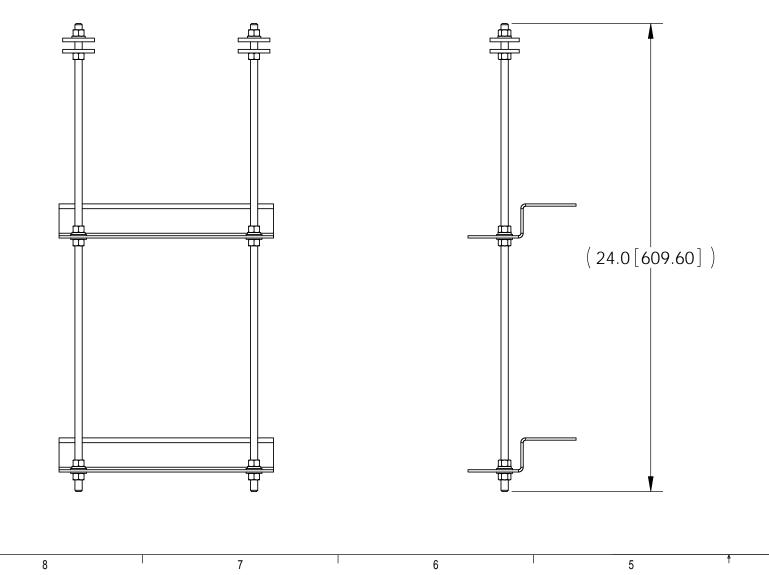
В

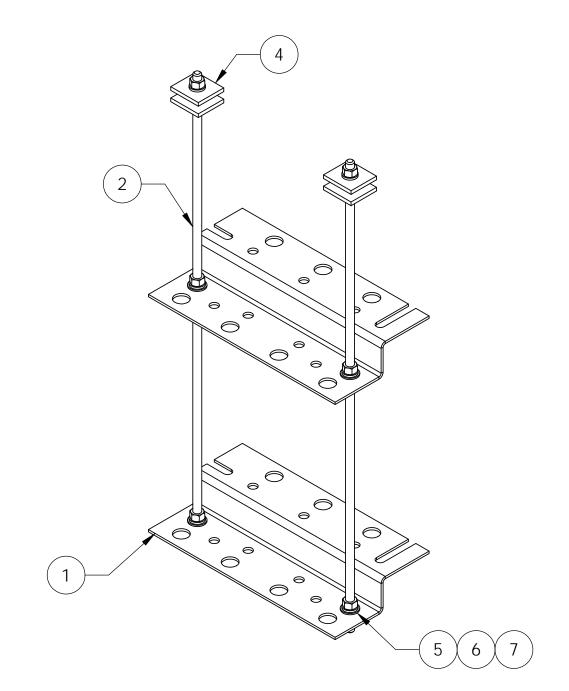


С

В

А





These drawings and property of ANDREW only for the specific An	specifications are the pr CORPORATION and may I purpose authorized in w drew Corporation.	DRAWN BY: ACG CHECKED BY:	SHEET: 1 of 1 SCALE:	
ALL DIMENSIONS ARE IN TOLERANCES UNLESS OTH			TP	NTS
$X = \pm .06$ $XX = \pm .03$	ANGLES FRACTIONS	±2° ±1/32	DATE: 03/06/06	A36
.XXX= ± .010 REMOVE BURRS AND E		1702	REVISION:	GALV A123
	CALE THIS PRI	F	VEIGHT 7.10 LBS	
4			3	

4

	WB-TK12D	А
	DESCRETOR: TRAPEZE KIT, 12" WIDE, 2 RUNG	
	BRANNE TYPE: ASSEMBLY DRAWING	
5	ORLAND PARK, IL. 60462	
	ANDREW ® U.S.A.	
	2 1	