

Pentaplexer, 700/850/PCS/AWS/WCS, DC Sense

- BTS-to-feeder and feeder-to-antenna application
- Automatic dc switching with dc sense
- Convertible mounting brackets

Product Classification

Product Type Pentaplexer

General Specifications

Color Gray

Common Port Label COMMON

Data Port Interface USB

Modularity 1-Single

Mounting Pole | Wall

Mounting Pipe Hardware Band clamps (2)

RF Connector Interface 7-16 DIN Female

RF Connector Interface Body Style Medium neck

Dimensions

Mounting Pipe Diameter Range

 Height
 251 mm | 9.882 in

 Width
 295 mm | 11.614 in

 Depth
 62 mm | 2.441 in

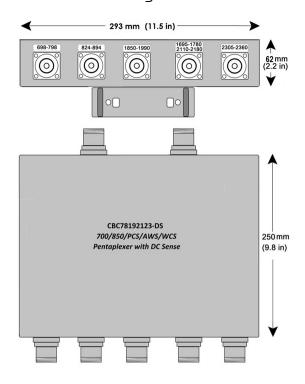
 Ground Screw Diameter
 6 mm | 0.236 in

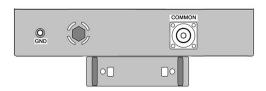




40-160 mm

Outline Drawing





Electrical Specifications

Impedance 50 ohm

License Band, Band Pass AWS 1700 | CEL 850 | LMR 750 | PCS 1900 | USA 700 | USA 750 | WCS

2300

Electrical Specifications, dc Power/Alarm

dc/AISG Pass-through MethodAuto sensingdc/AISG Pass-through PathSee logic table

Lightning Surge Current 5 kA

Lightning Surge Current Waveform 8/20 waveform

Operating Current at Voltage 15 mA @ 12 V | 15 mA @ 24 V

Page 2 of 5



Voltage 7–30 Vdc

Electrical Specifications, AISG

AISG Carrier 2176 KHz ± 100 ppm

Insertion Loss, maximum1 dBReturn Loss, minimum15 dB

Electrical Specifications

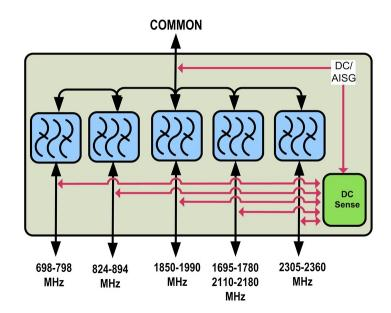
Sub-module	1	1	1	1	1
Branch	1	2	3	4	5
Port Designation	698-798	824-894	AWS	1850-1990	WCS
License Band	LMR 750, Band Pass USA 700, Band Pass USA 750, Band Pass	CEL 850, Band Pas	s AWS 1700, Band Pass	PCS 1900, Band Pass	WCS 2300, Band Pass

Electrical Specifications, Band Pass

Frequency Range, MHz	698-798	824-894	1695-1780 2110-2180	1850-1990	2305-2360
Insertion Loss, maximum, dB	0.5	0.5	0.5	0.5	0.4
Insertion Loss, typical, dB	0.3	0.3	0.3	0.3	0.2
Total Group Delay, maximum, ns	40	55	25	55	25
Return Loss, minimum, dB	20	20	20	20	20
Return Loss, typical, dB	22	22	22	22	22
Isolation, minimum, dB	50	50	50	50	50
Isolation, typical, dB	65	55	55	55	55
Input Power, RMS, maximum, W	200	200	200	200	200
Input Power, PEP, maximum, W	2000	2000	2000	2000	2000
3rd Order PIM, minimum, dBc	-150	-150	-153	-153	-153
3rd Order PIM Test Method	2 x 20 W CW tones	2 x 20 W CW tones	1 x 20 W AWS CW tone 1 x 20 W PCS CW tone	2 x 20 W CW tones	2 x 20 W CW tones

Block Diagram





COMMSCOPE®

Page 4 of 5

Logic Table

		Combining Mode (Operation (Botton	1)		
8-798 MHz	824-894 MHz	1850-1990 MHz	1695-1780 MHz 2110-2180 MHz	2305-2360 MHz	COMMON	DC/AISG Path Selection
7 ≤ V ≤ 30	<7	<7	<7	<7	<7	698-798 MHz to COMMON "ON" 824-894 MHz "OFF" 1850-1990 MHz "OFF" 1695-1780/2110-2180 MHz "OFF" 2305-2360 MHz "OFF"
<7	7 ≤ V ≤ 30	<7	<7	<7	<7	698-798 MHz "OFF" 824-894 MHz to COMMON "ON" 1850-1990 MHz "OFF" 1695-1780/2110-2180 MHz "OFF" 2305-2360 MHz "OFF"
<7	<7	7 ≤ V ≤ 30	<7	<7	<7	698-798 MHz "OFF" 824-894 MHz "OFF" 1850-1990 MHz to COMMON "ON" 1695-1780/2110-2180 MHz "OFF" 2305-2360 MHz "OFF"
<7	<7	<7	7 ≤ V ≤ 30	<7	<7	698-798 MHz "OFF" 824-894 MHz "OFF" 1850-1990 MHz "OFF" 1695-1780/2110-2180 MHz to COMMON"ON 2305-2360 MHz "OFF"
<7	<7	<7	<7	7≤V≤30	<7	698-798 MHz "OFF" 824-894 MHz "OFF" 1850-1990MHz "OFF" 1695-1780/2110-2180 MHz "OFF' 2305-2360 MHz to COMMON "ON"
7 or V>30	V<7 or V>30	V<7 or V>30	V<7 or V>30	V<7 or V>30	V<7 or V>30	ALL ports OFF
		Any 2 or mo	re ports 7 ≤ V ≤ 30			ALL ports OFF

Splitting Mode Operation (Tower Top)						
698-798 MHz	824-894 MHz	1850-1990 MHz	1695-1780 MHz 2110-2180 MHz	2305-2360 MHz	COMMON	DC/AISG Path Selection
<7	<7	<7	<7	<7	7 ≤ V ≤ 30	ALL PORTS ON*
7 ≤ V ≤ 30	<7	<7	<7	<7	7 ≤ V ≤ 30	ALL ports OFF (Verified at Start Up)
<7	7 ≤ V ≤ 30	<7	<7	<7	7 ≤ V ≤ 30	ALL ports OFF (Verified at Start Up)
<7	<7	7 ≤ V ≤ 30	<7	<7	7 ≤ V ≤ 30	ALL ports OFF (Verified at Start Up)
	<7	<7	7 ≤ V ≤ 30	<7	7 ≤ V ≤ 30	ALL ports OFF (Verified at Start Up)
<7	<7	<7	<7	7 ≤ V ≤ 30	7 ≤ V ≤ 30	ALL ports OFF (Verified at Start Up)

Environmental Specifications

Operating Temperature $-40 \,^{\circ}\text{C} \text{ to } +65 \,^{\circ}\text{C} \, (-40 \,^{\circ}\text{F to } +149 \,^{\circ}\text{F})$

Corrosion Test Method IEC 60068-2-11, 30 days

Ingress Protection Test Method IEC 60529:2001, IP67

Packaging and Weights

Included Mounting hardware

Weight, net 7 kg | 15.432 lb