

Quad Diplexer PCS/AWS+WCS, dc Sense, 4.3-10

- New 4.3-10 connectors for improved PIM performance and size reduction
- Automatic dc switching with dc sense
- BTS-to-feeder and feeder-to-antenna application
- Convertible mounting brackets

Product Classification

Product Type Diplexer

General Specifications

Product Family CBC1923

Color Gray

Common Port LabelCommonModularity4-Quad

RF Connector Interface 4.3-10 Female

RF Connector Interface Body Style Long neck

Dimensions

Height 176.5 mm | 6.949 in

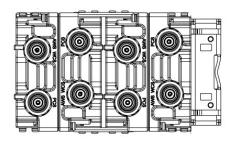
Width 140 mm | 5.512 in

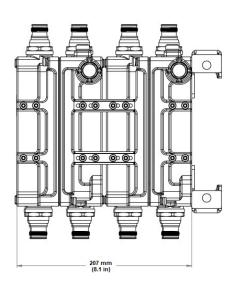
Depth 207 mm | 8.15 in

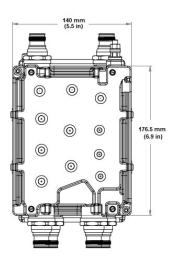
Ground Screw Diameter 6 mm | 0.236 in



Outline Drawing







Electrical Specifications

Impedance 50 ohm

License Band, Band Pass AWS 1700 | PCS 1900 | TDD 1900 | WCS 2300

Electrical Specifications, Common Port

Composite Power, RMS 250 W

Electrical Specifications, dc Power/Alarm

dc/AISG Pass-through MethodAuto sensingdc/AISG Pass-through PathSee logic table

Lightning Surge Current 10 kA

COMMSCOPE®

Lightning Surge Current Waveform 8/20 waveform

Voltage 7–30 Vdc

Electrical Specifications, AISG

AISG Carrier 2176 KHz ± 100 ppm

Insertion Loss, maximum1 dBReturn Loss, minimum15 dB

Electrical Specifications

Sub-module	1 2 3 4	1 2 3 4

Branch 1 2

Port DesignationPCSAWS - WCS

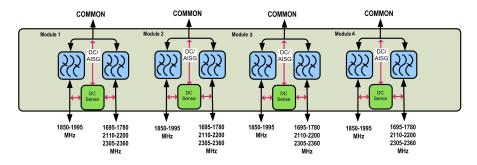
License Band PCS 1900, Band Pass AWS 1700, Band Pass WCS 2300, Band Pass

Electrical Specifications, Band Pass

Frequency Range, MHz	1850-1995	1695-1780 2110-2200 2305-2360
Insertion Loss, typical, dB	0.2	0.2
Total Group Delay, typical, ns	13	12
Return Loss, typical, dB	22	22
Isolation, typical, dB	58	53
Input Power, RMS, maximum, W	200	200
Input Power, PEP, maximum, W	2000	2000
3rd Order PIM, typical, dBc	-161	
3rd Order PIM Test Method	2 x 20 W CW tones	
Higher Order PIM, minimum, dBc		-161
Higher Order PIM Test Method		2 x 20 W CW tones

Block Diagram





Logic Table

Combining Mode Operation (Ground Based)		round Based)	
RF Ports Input DC Voltage		Itage	
PCS	AWS/WCS	COMMON	DC/AISG Path Selection
7 ≤ V ≤ 30	<7	<7	PCS to COMMON "ON"
<7	7 ≤ V ≤ 30	<7	AWS/WCS to COMMON "ON"
7 ≤ V ≤ 30	7 ≤ V ≤ 30	<7	AWS/WCS to COMMON "ON"

Splitting Mode Operation (Tower Top)		ower Top)	
RF Ports Impedance DC (Load sensing)		ad sensing)	
PCS	AWS/WCS	COMMON	DC/AISG Path Selection
open/load	short	7 ≤ V ≤ 30	COMMON to PCS "ON"
short	open/load	7 ≤ V ≤ 30	COMMON to AWS/WCS "ON"
open/load	open/load	7 ≤ V ≤ 30	ALL ports ON
short	short	7 ≤ V ≤ 30	ALL ports OFF

Material Specifications

Finish Painted

Mechanical Specifications

 Wind Loading @ Velocity, frontal
 33.0 N @ 150 km/h (7.4 lbf @ 150 km/h)

 Wind Loading @ Velocity, lateral
 32.0 N @ 150 km/h (7.2 lbf @ 150 km/h)

Environmental Specifications

Operating Temperature $-40 \,^{\circ}\text{C} \text{ to } +65 \,^{\circ}\text{C} \left(-40 \,^{\circ}\text{F to } +149 \,^{\circ}\text{F}\right)$

Relative Humidity Up to 100%

Corrosion Test Method IEC 60068-2-11, 30 days
Ingress Protection Test Method IEC 60529:2001, IP67

Packaging and Weights

IncludedMounting hardwareMounting Hardware Weight0.5 kg | 1.102 lbWeight, without mounting hardware7.5 kg | 16.535 lb

