Compact Pentaplexer, 700/850/PCS/AWS/WCS-BRS, 4.3-10

- BTS-to-feeder and feeder-to-antenna application
- dc/AISG blocking on all ports
- Compact form factor with reduced size and weight
- New 4.3-10 connectors for improved PIM performance and size reduction
- Available in single (SPX78192126-43) and twin (SPX78192126T-43) configurations

Product Classification

Product Type Pentaplexer

General Specifications

Color Gray

Common Port Label COMMON

Modularity 1-Single

MountingPole| WallMounting Pipe HardwareBand clamps (2)RF Connector Interface4.3-10 FemaleRF Connector Interface Body StyleMedium neck

Dimensions

 Height
 180 mm | 7.087 in

 Width
 252 mm | 9.921 in

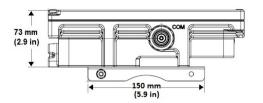
 Depth
 73 mm | 2.874 in

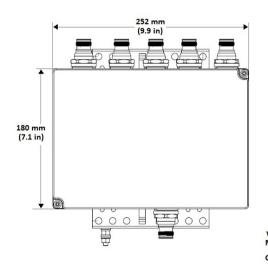
 Ground Screw Diameter
 6 mm | 0.236 in


 Mounting Pipe Diameter Range
 40−160 mm

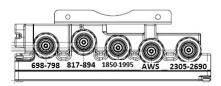
Outline Drawing











Electrical Specifications

Impedance 50 ohm

License Band, Band PassAWS 1700 | CEL 850 | IMT 2600 | LMR 750 | LMR 800 | PCS 1900 | TDD

2600 | USA 700 | USA 750 | WCS 2300

Electrical Specifications, dc Power/Alarm

dc/AISG Pass-through MethodNo dc/AISG pass-through

Lightning Surge Current 5 kA

Lightning Surge Current Waveform 8/20 waveform

Electrical Specifications

Sub-module 1 | 2 1 | 2 1 | 2 1 | 2 1 | 2

Page 2 of 4

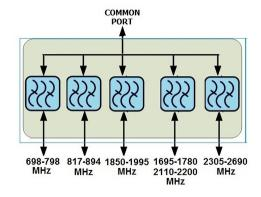


Branch	1	2	3	4	5
Port Designation	698-798	817-894	AWS	1850-1995	WCS+BRS
License Band	LMR 750, Band Pass USA 700, Band Pass USA 750, Band Pass	CEL 850, Band Pass LMR 800, Band Pass	AWS 1700, Band Pass	PCS 1900, Band Pass	WCS 2300, Band Pass TDD 2600, Band Pass IMT 2600, Band Pass

Electrical Specifications, Band Pass

Frequency Range, MHz	698-798	817-894	1695-1780 2110-2200	1850-1995	2300-2690
Insertion Loss, typical, dB	0.2	0.3	0.3	0.3	0.2
Total Group Delay, maximum, ns	40	55	25	55	25
Return Loss, minimum, dB	20	20	20	20	20
Return Loss, typical, dB	22	22	22	22	22
Isolation, typical, dB	50	50	50	50	50
Input Power, RMS, maximum, W	100	100	100	100	100
Input Power, PEP, maximum, W	1000	1000	1000	1000	1000
3rd Order PIM, typical, dBc	-161	-161	-161	-161	-161
3rd Order PIM Test Method	2 x 20 W CW tones	2 x 20 W CW tones	1 x 20 W AWS CW tone 1 x 20 W PCS CW tone	2 x 20 W CW tones	2 x 20 W CW tones

Block Diagram



Environmental Specifications

Operating Temperature $-40 \,^{\circ}\text{C} \text{ to } +65 \,^{\circ}\text{C} \, (-40 \,^{\circ}\text{F to } +149 \,^{\circ}\text{F})$

Corrosion Test Method IEC 60068-2-11, 30 days
Ingress Protection Test Method IEC 60529:2001, IP67

COMMSCOPE®

Packaging and Weights

IncludedMounting hardwareMounting Hardware Weight0.5 kg | 1.102 lbWeight, net4 kg | 8.818 lb

