

#### Compact Twin Pentaplexer, 700/850/PCS/AWS/WCS-BRS, 4.3-10

- BTS-to-feeder and feeder-to-antenna application
- dc/AISG blocking on all ports
- Compact form factor with reduced size and weight
- New 4.3-10 connectors for improved PIM performance and size reduction
- Available in single (SPX78192126-43) and twin (SPX78192126T-43) configurations

#### **Product Classification**

Product Type Pentaplexer

### General Specifications

**Color** Gray

Common Port LabelCommonModularity1-Single

Mounting Pole | Wall

Mounting Pipe Hardware Band clamps (2)

RF Connector Interface 4.3-10 Female

The Connector interrace 4.0 for emale

**RF Connector Interface Body Style** Medium neck

#### Dimensions

 Height
 180 mm | 7.087 in

 Width
 252 mm | 9.921 in

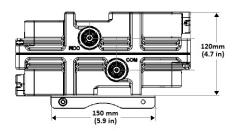
 Depth
 120 mm | 4.724 in

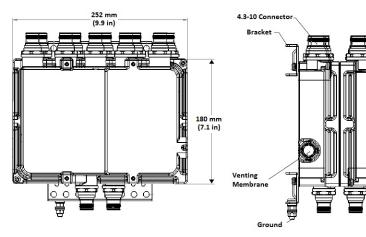
 Ground Screw Diameter
 6 mm | 0.236 in

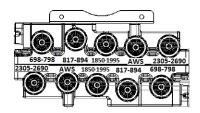
**Mounting Pipe Diameter Range** 40–160 mm

# Outline Drawing









## **Electrical Specifications**

**Impedance** 50 ohm

License Band, Band Pass AWS 1700 | CEL 850 | IMT 2600 | LMR 750 | LMR 800 | PCS 1900 | TDD

2600 | USA 700 | USA 750 | WCS 2300

### Electrical Specifications, dc Power/Alarm

dc/AISG Pass-through Method No dc/AISG pass-through

**Lightning Surge Current** 5 kA

**Lightning Surge Current Waveform** 8/20 waveform

**Electrical Specifications** 

Sub-module 1 | 2 1 | 2 1 | 2 1 | 2 1 | 2

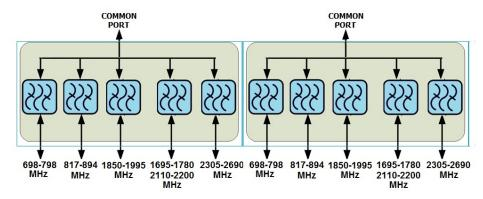
Page 2 of 4

Branch	1	2	3	4	5
Port Designation	698-798	817-894	AWS	1850-1995	WCS+BRS
License Band	LMR 750, Band Pass USA 700, Band Pass USA 750, Band Pass	CEL 850, Band Pass LMR 800, Band Pass	AWS 1700, Band Pass	PCS 1900, Band Pass	WCS 2300, Band Pass TDD 2600, Band Pass IMT 2600, Band Pass

# Electrical Specifications, Band Pass

Frequency Range, MHz	698-798	817-894	1695-1780 2110-2200	1850-1995	2305-2690
Insertion Loss, typical, dB	0.2	0.3	0.3	0.3	0.2
Total Group Delay, maximum, ns	40	55	25	55	25
Return Loss, minimum, dB	20	20	20	20	20
Return Loss, typical, dB	22	22	22	22	22
Isolation, typical, dB	50	50	50	50	50
Input Power, RMS, maximum, W	100	100	100	100	100
Input Power, PEP, maximum, W	1000	1000	1000	1000	1000
3rd Order PIM, typical, dBc	-161	-161	-161	-161	-161
3rd Order PIM Test Method	2 x 20 W CW tones	2 x 20 W CW tones	1 x 20 W AWS CW tone 1 x 20 W PCS CW tone	2 x 20 W CW tones	2 x 20 W CW tones

Block Diagram



## **Environmental Specifications**

**Operating Temperature**  $-40 \,^{\circ}\text{C} \text{ to } +65 \,^{\circ}\text{C} \, (-40 \,^{\circ}\text{F to } +149 \,^{\circ}\text{F})$ 

Corrosion Test Method IEC 60068-2-11, 30 days
Ingress Protection Test Method IEC 60529:2001, IP67

**COMMSCOPE®** 

## Packaging and Weights

IncludedMounting hardwareMounting Hardware Weight0.4 kg | 0.882 lbWeight, net7 kg | 15.432 lb

## Regulatory Compliance/Certifications

Agency Classification

CHINA-ROHS Below maximum concentration value

REACH-SVHC Compliant as per SVHC revision on www.commscope.com/ProductCompliance

ROHS Compliant

UK-ROHS Compliant/Exempted

