	4	3	
D	 1.0 GENERAL NOTES 1.1 ALL METRIC DIMENSIONS ARE IN BRACKETS [X. X] 1.2 FOR PATENT INFO: https://www.cs-pat.com 2.0 DESIGN NOTES 2.1 KIT WILL WORK WITH 10 FOOT MC-PM4 PLATFORM KITS AND MONOPO 3.0 MANUFACTURING/SPECIAL REQUIREMENTS 3.1 TIGHTEN ALL BOLTS SECURING FLAT PLATES BY THE TURN-OF-NUT M USING TURN-OF-NUT METHOD WITH ATTENTION TO LEAVE EQUAL DISEACH LEG OF THE U-BOLT. 4.0 TEST 5.0 PACKAGING 5.1 PACKAGING SHALL MEET COMMSCOPE REQUIREMENTS PER DOCUM 5.2 PRINTED DOCUMENT TO BE PLACED INSIDE POLYBAG AND THEN IN S 5.3 EXTRA HARDWARE MAYBE SUPPLIED, BAGGED AND SHIPPED 	/IETHOD. TIGHTEN ALL U-BOLTS STANCE AND EQUAL FORCE ON ENT IS-PL-3005	
C			
В		2430939921P	AX 126:00 1200 A

А

COMPONENT PART NUMBERS PROVIDED FOR ASSEMBLY PURPOSES;

INDIVIDUAL COMPONENTS MAY BE SHIPPED AS PARTS WITHIN AN INCLUDED KIT. ITEM PART NO. WEIGHT NOTE NO. DESCRIPTION QTY. MC4-HR25X-1000 CORNER WELDMENT SNUB NOSE HANDRAIL 27.50 LBS 4 1 GUB-4352 0.71 LBS 2 1/2" X 3" X 5-1/4" GALV U-BOLT 16 61.05 LBS MT-546-126 PIPE, 2.875"OD X 126" 3 4

4	

C 2022 CommScope, Inc. Confidential

 \square

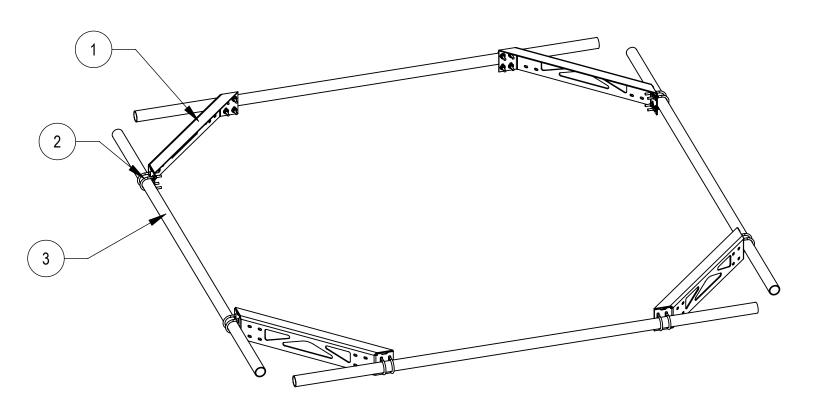
3

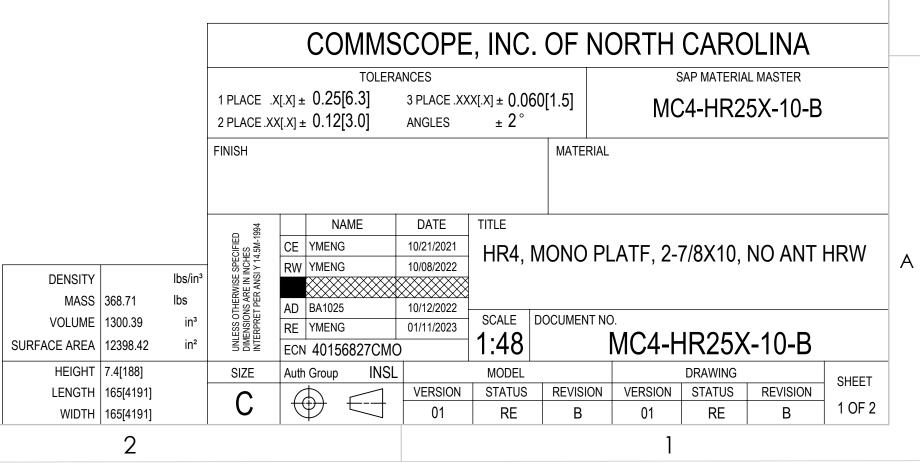
	REVISIONS					
	REV.		DESCRIPTION		DATE	APPROVED
	А		INITIAL RELEASE		YMENG 210CT21	BA1025 15811
	В	UPDATED VIEW	ON SHEET 2 TO MATCH PLA CHANGED	TFORM	YMENG 08OCT22	BA1025 40156827CMO

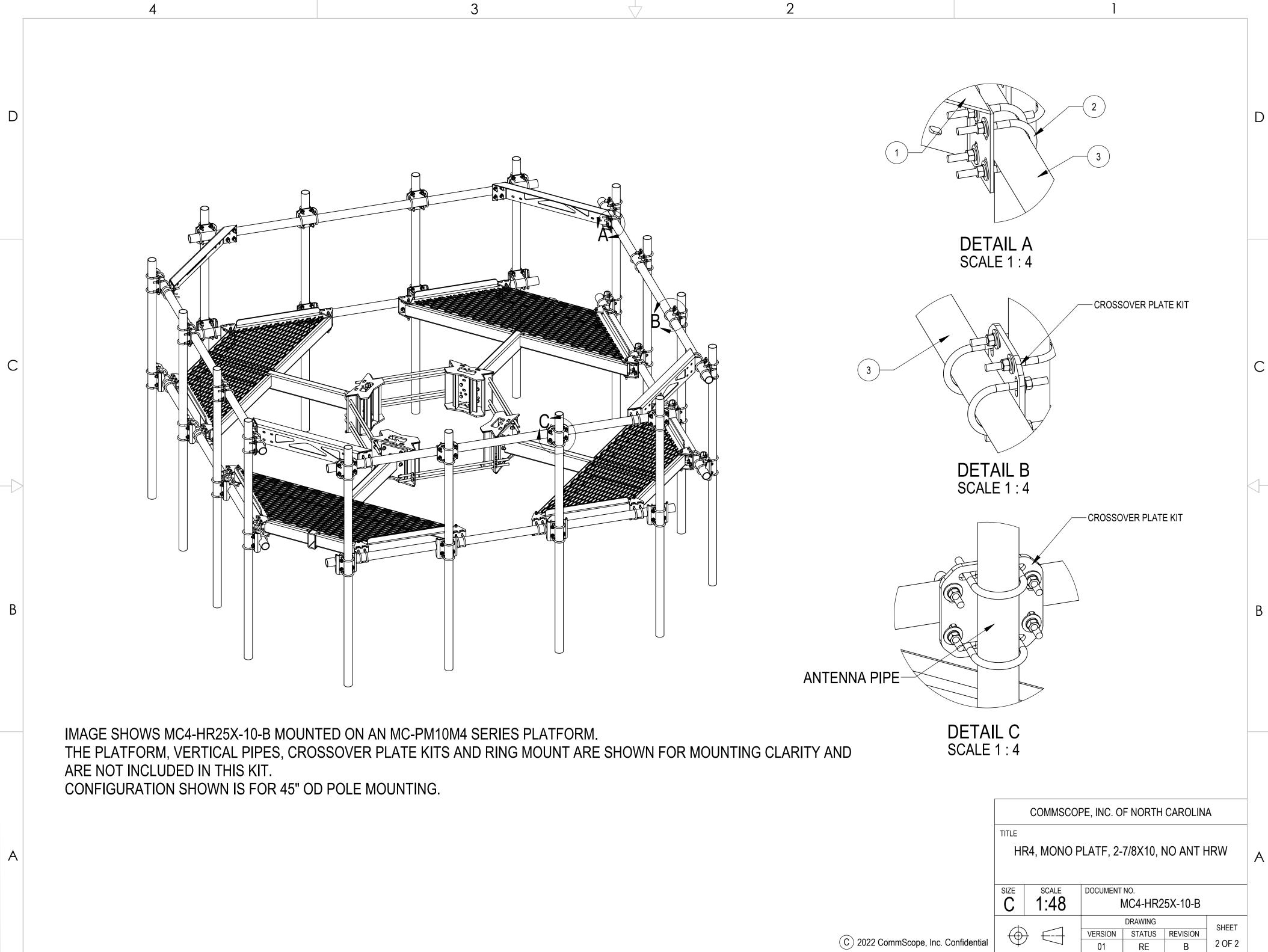
D

С

В







 \square